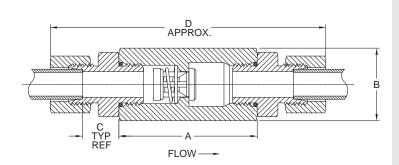


The **Tubing Check (TV)** valve is constructed with compression tube fittings (flareless) and is designed for a minimum pressure drop. The valves are furnished complete with ferrules and nuts. The TV valve can also be used as a low pressure relief valve or vacuum breaker by using the desired spring settings.

NOTE: Consult the factory for instrumentation applications or for more information.



NOTE: Many valves in this series can be supplied with B16.34 certification. Consult the factory for more information.

Tubing O.D. Size	Size Code	A	Hex ① Size B	С	D	Orifice Diameter
1/8	Α	2.16	7/8	0.42	3.99	0.348
1/4	В	2.16	7/8	0.57	4.58	0.348
3/8	С	2.16	7/8	0.57	4.80	0.348
1/2	D	2.48	1-1/8	0.63	5.44	0.464
5/8	Е	2.63	1-1/4	0.72	5.89	0.464
3/4	F	2.93	1-1/2	0.85	6.47	0.593
7/8	G	3.34	1-3/4	0.85	6.98	0.890
1	Н	3.34	1-7/8	0.81	7.18	0.890
1-1/4	I	3.48	2-1/4	0.89	7.56	1.135
1-1/2	J	3.81	2-1/2	0.89	7.99	1.385
2	K	5.09	3-1/2	1.05	9.66	2.025

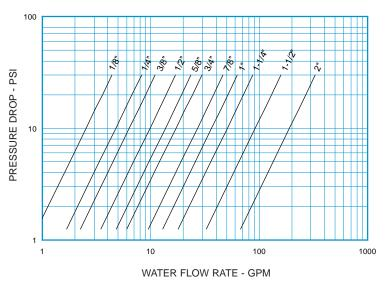
May be larger and/or round.

Line Size	Non-Shock Pressure-Temperature Rating 2				
Lille Size	Stainless Steel (SS) and Carbon Steel 3	Brass (BR) 3			
1/8" - 3/8"	8000 PSIG @ 100°F	3000 PSIG @ 100°F			
1/2"	6600 PSIG @ 100°F	3000 PSIG @ 100°F			
5/8" - 3/4"	6000 PSIG @ 100°F	1600 PSIG @ 100°F			
7/8" - 1"	5000 PSIG @ 100°F	1600 PSIG @ 100°F			
1-1/4" - 1-1/2"	4000 PSIG @ 100°F	1600 PSIG @ 100°F			
2"	2600 PSIG @ 100°F	1600 PSIG @ 100°F			

- 2 Maximum Pressure 1500 PSIG for o-ring seats.
- 3See page 54 for material grade information.

2016 MADE IN USA CHECK-ALL VALVE® MFG. CO. Phone: 515-224-2301 Fax: 515-224-2326

Tubing Check For Water at 72°F

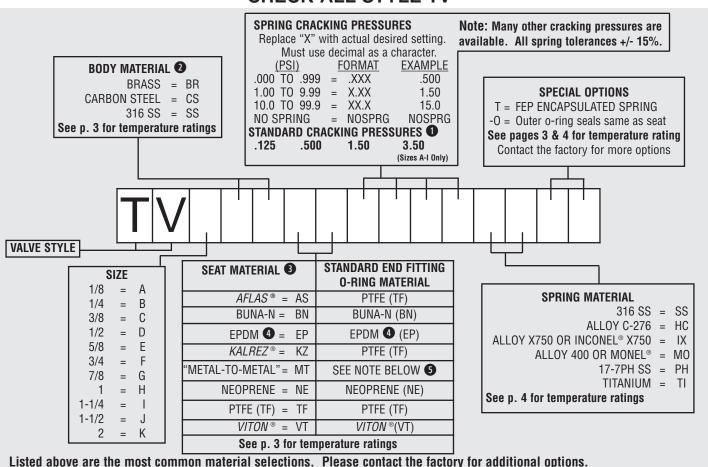


Note: All flow curves and Cv values presume the valves are fully open with 1/2 PSI cracking pressure springs. Consult the factory for more information.

STYLE TV C _V VALUES & VALVE WEIGHTS					
Cv	SIZE	ALL MATL			
0.8	1/8	6.9 oz.			
1.5	1/4	7.6 oz.			
2.0	3/8	8.1 oz.			
3.1	1/2	13 oz.			
4.3	5/8	1.8 lb.			
5.4	3/4	2.3 lb.			
8.5	7/8	2.7 lb.			
11.5	1	3.0 lb.			
16.0	1-1/4	4.9 lb.			
29.0	1-1/2	7.8 lb.			
60.0	2	15 lb.			

See page 49 for Flow Formulae. Valve weights are approximate.

HOW TO ORDER CHECK-ALL STYLE TV



- .500 PSI is the only standard cracking pressure for spring materials other than Stainless Steel. .125 PSI springs are not recommended for installations with flow vertical down.
- ②Brass valves have plated Carbon Steel tube fittings if applicable. Consult factory if other body or fitting materials are desired.
- Seat materials other than "metal-to-metal" have a maximum pressure rating of 1500 PSI. "Metal-to-Metal" and PTFE seats are not resilient. See page 50 for allowable leakage rates.
- **GEP** seats not recommended for use with Carbon Steel valves.
- Fitting o-rings are the same as the seat for standard seat materials. For "metal-to-metal" seated valves, end fitting o-rings are Buna-N for brass and carbon steel valves and Viton® for stainless steel valves. Consult the factory for further information.

VITON®