

The **Mini-Check (M1 - M8)** is designed for minimum pressure drop. The three-piece construction permits many combinations of end fittings, which makes the valve adaptable for nearly every application. The Mini-Check is available with 1/8, 1/4, and 3/8 inch pipe threads, both male and female. It can also be supplied with a 1/8, 1/4, or 3/8 inch **tubing end** on one side and with a **pipe thread end** on the other. **Combinations** of male and female threads are also available. Consult the factory for more information.

M1 – Male pipe threads both ends.

M2 – Female pipe threads both ends.

M3 – Male pipe **inlet** – female pipe **outlet**.

M4 – Female pipe **inlet** – male pipe **outlet**.

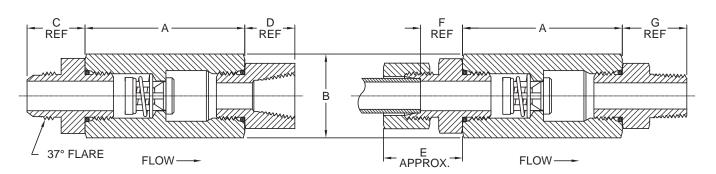
M5 – Male pipe **inlet** – tubing **outlet**.

M6 – Female pipe inlet – tubing outlet.

M7 – Tubing inlet – male pipe outlet.

M8 - Tubing inlet - female pipe outlet.

NOTE: When ordering styles M5 through M8 be sure to specify tubing size and whether **compression or 37° flare**.



Nom. Pipe & Tube Size	Size Code	A	Hex Size B ^①	C	D	E	F	G	Orifice Diameter
1/8	А	2.16	7/8	N/A	0.71	0.93	0.11	0.73	0.348
1/4	В	2.16	7/8	0.92	0.84	1.23	0.57	0.97	0.348
3/8	С	2.48	1-1/8	0.92	0.91	1.32	0.59	1.00	0.464

¹May be larger and/or round.

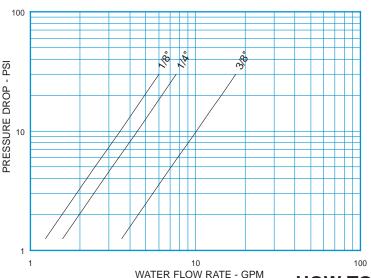
Body Material $^{ ilde{\mathcal{Q}}}$	Non-Shock Pressure-Temperature Rating ³		
316 Stainless Steel (SS)	5000 PSIG @ 100°F		
Carbon Steel (CS)			
Brass (BR)	3000 PSIG @ 100°F		

²See page 55 for material grade information.

MADE IN USA CHECK-ALL VALVE MFG. CO. Phone: 515-224-2301 Fax: 515-224-2326 2013

³ Maximum Pressure 1500 PSI for o-ring seats.

Mini Check For Water at 72°F

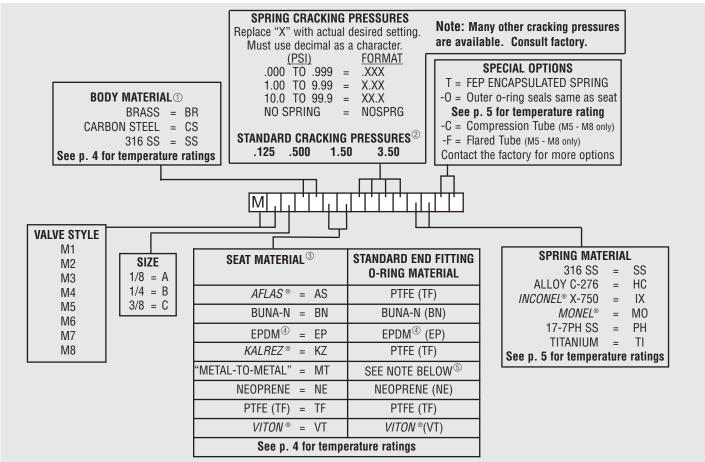


Note: All flow curves and Cv values presume the valves are fully open with 1/2 PSI cracking pressure springs. Consult the factory for more information.

STYLE M1-M8 (MCV) C _V VALUES & VALVE WEIGHTS					
Cv	SIZE	ALL MATL			
1.1	1/8	6.2 oz.			
1.4	1/4	7.3 oz.			
3.2	3/8	11.8 oz.			

See page 50 for Flow Formulae. Valve weights are approximate.

HOW TO ORDER CHECK-ALL STYLE M1 - M8 (MCV)



Listed above are the most common material selections. Please contact the factory for additional options.

Seat materials other than "metal-to-metal" have a maximum pressure rating of 1500 PSI. PTFE seats are not resilient. See page 51 for allowable leakage rates.

EP seats not recommended for use with Carbon Steel valves.

^⑤ Fitting o-rings are the same as the seat for standard seat materials. For "metal-to-metal" seated valves, end fitting o-rings are Buna-N for brass and carbon steel valves and Viton of for stainless steel valves. Consult the factory for further information.

2013

 $^{^{\}textcircled{0}}$ Brass valves have plated Carbon Steel tube fittings if applicable. Consult factory if other body or fitting materials are desired. .500 PSI is the only standard cracking pressure for spring materials other than Stainless Steel. Cracking pressure tolerance is +/- 15%. .125 PSI springs are not recommended for installations with flow vertical down.